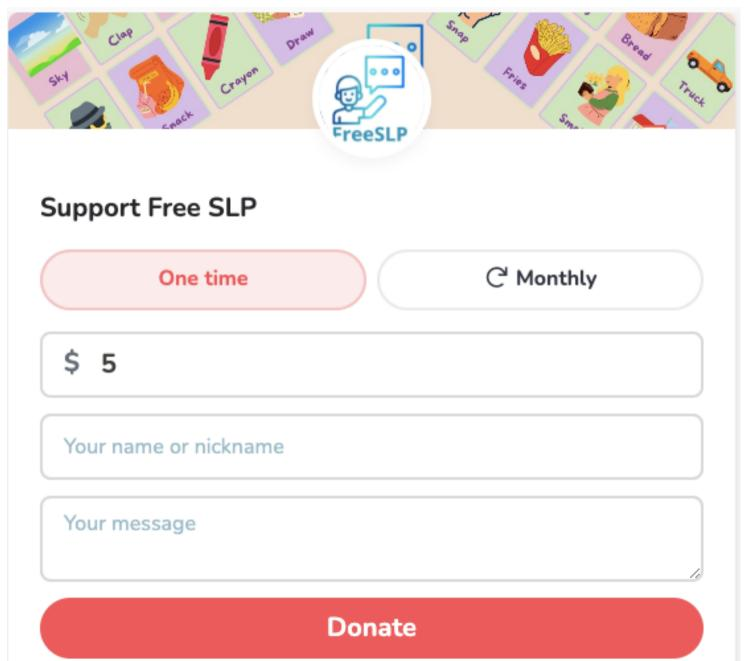
If you're able to, your support would be greatly appreciated. Click the link or picture below to help support us!

# <u>Support us</u>





Thank you for downloading our materials!

We hope they make your sessions an
easier and more enjoyable experience.

#### Click to see our favorite Amazon finds

If you would like to see some our favorite finds from Amazon that we love to incorporate into our therapy sessions, click the link above!

Other games and materials that we love can be found in the favorites section of our website listed below.

**Our Recommended games and materials** 

### Step 1

Print and laminate your cards.

#### Pro tip:

Laminate **before** you punch your holes, or else you will have to punch holes twice





**Our favorite printers** 

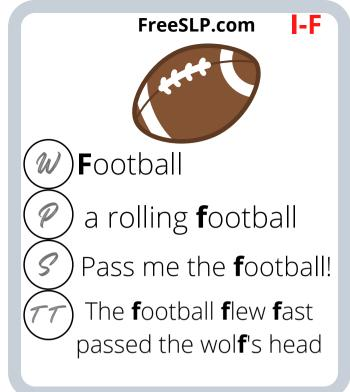
## Step 2

Punch a hole in the top left corner of the cards. Use binder clips to easily flip thru the cards and keep them



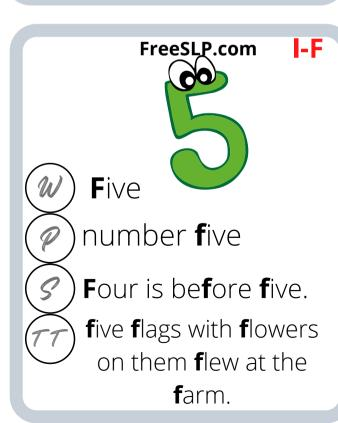
**Binder Rings** 















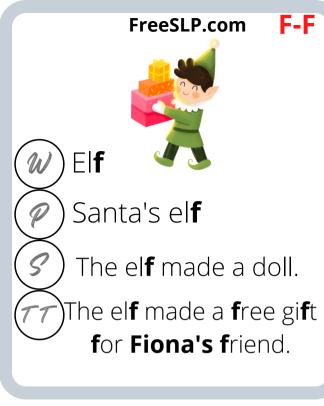


















**f**looded.



