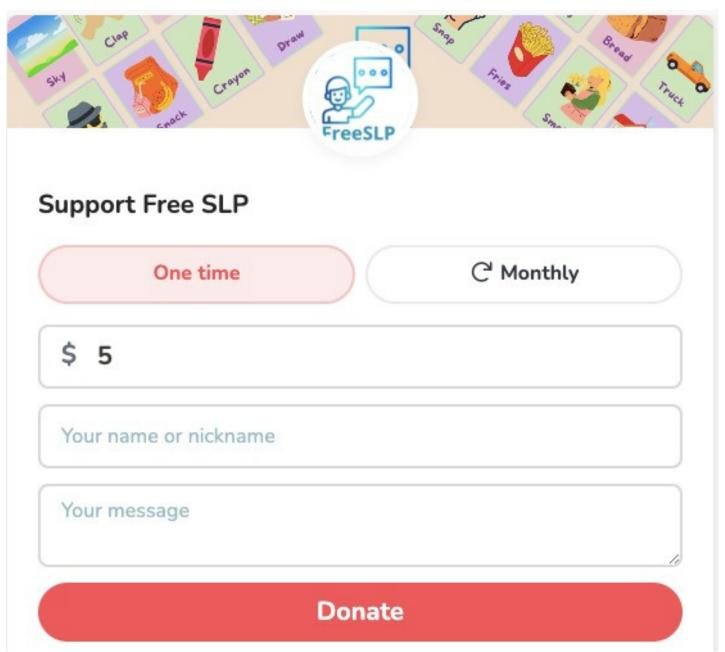
If you're able to, your support would be greatly appreciated. Click the link or picture below to help support us!

Support us





Thank you for downloading our materials! We hope they make your sessions an easier and more enjoyable experience.

Click to see our favorite Amazon finds

If you would like to see some our favorite finds from Amazon that we love to incorporate into our therapy sessions, click the link above!

Other games and materials that we love can be found in the favorites section of our website lined below.

Our Recommended games and materials

Step 1

Cut the cards along the circle, or don't and just use the square cards!



Glue or tape the front side of the cards to the backside of the cards



Pro tip:
use double sided tape
for less of a mess and
cleaner look!

Step 3

Laminate the cards, so they will hold up over time. Begin Playing!





Initial Devoicing



















Initial Devoicing

















Final

Devoicing

Final Devoicing

Final Devoicing

Final Devoicing

freeslp.com

freeslp.com

freeslp.com

freeslp.com

Final Devoicing

freeslp.com

Final Devoicing

freeslp.com

Final Devoicing

freeslp.com

Final

Devoicing

freeslp.com

Final

Devoicing

Final Devoicing

Final Devoicing

Final Devoicing

freeslp.com

freeslp.com

freeslp.com

freeslp.com

Final Devoicing

freeslp.com

Final Devoicing

freeslp.com

Final Devoicing

freeslp.com

Final . .

Devoicing

freeslp.com